

INTRODUCTION

Workforce Solutions collects and organizes local economic data to help employers meet their human resource needs and individuals build careers, so that both can compete in the global economy.

We regularly provide a list of occupations that are currently in high demand along with careers that will be in high demand in the future throughout the Houston-Galveston area. In this booklet, you will find median salaries and wages, average annual job openings and employment growth projections for the best-paying, high-skill, high-growth jobs available in the local area.

The blue symbols located in parentheses to the right of each occupation title indicate whether it is supported by Career Training (*) and/or Career Advancement Training (\$) Workforce Solutions scholarships. The green symbol located to the left of the occupation title indicates which field of high school endorsements that occupation qualifies for: Business & Industry, STEM or Public Service.

Start planning for your future today!

For more information on occupations supported by scholarship contact a Workforce Solutions counselor at 1.888.469.JOBS (5627).

For more details on career options with high wages and strong job growth in the region, visit www.wrksolutions.com/ careerexploration

All wages shown are from 2016.

Hourly wages rather than annual salaries are shown for occupations whose total hours worked in a year may vary from the 2,080 hours typical of salaried occupations. High-skill, high-growth jobs are those that offer the best employment opportunities for Gulf Coast residents now and in the immediate future based on criteria set forth by the Gulf Coast Workforce Board. Occupations meeting some but not all of the criteria have also been included based on the best regional labor market intelligence available. Criteria used to identify these occupations are:

- Projected employment for 2024 equal to or greater than the average for all occupations in the region. (> 5,633)
- Projected growth rate equal to or greater than the average of all occupations in the region. (> 22.4%)
- Minimum education requirements of a postsecondary degree or certificate, moderate on-the-job training, long-term on-the-job training, or work experience in a related occupation.
- Median hourly wages equal to or greater than the median for all occupations in the region. (> \$18.06)

www.wrksolutions.com 1.888.469.JOBS (5627)

Workforce Solutions is an equal opportunity employer/program. Auxiliary aids and services are available upon request to individuals with disabilities. Relay Texas: 1.800.735.2989 (TDD) 1.800.735.2988 (voice) or 711

1

PROFESSIONAL, BUSINESS & TECHNICAL SERVICES



Accountants and auditors ensure that a company is run efficiently, its public records are kept accurately and its taxes are paid properly and timely.

Median Annual Salary:	\$78,000/Year
Employment Growth:	21.6%
Minimum Education:	Bachelor's degree
Annual Average Job Openings:	1,920



Computer Systems Analysts (*/\$)

Computer Systems Analysts automate or improve existing systems and review computer system capabilities, workflow and scheduling limitations. They may also analyze or recommend commercially available software.

Median Annual Salary:	\$93,000/Year
Employment Growth:	27.7%
Minimum Education:	Bachelor's degree
Annual Average Job Openings:	730

Engineers: Aerospace, Electrical, Mechanical, Environmental, All Other (*/\$)

All engineers research, design, create and test project equipment to prevent and control possible causes of hazards from their projects.

Median Annual Salary: Employment Growth: Minimum Education: Annual Average Job Openings: \$104,000 /Year 18.9% Bachelor's degree 1,015



Electrical and Electronics Engineering Technicians (*/\$)

Electrical and electronics engineering technicians work with electrical engineers to design, build, repair, calibrate and modify electrical components, circuitry, controls, and machinery for evaluation and use in design decisions.

Median Wage:	\$27.91/Hour
Employment Growth:	14.8%
Minimum Education:	Associate's degree
Annual Average Job Openings:	210

Insurance Claims & Policy Processing Clerks

Insurance claims and policy processing clerks process and modify insurance policies, obtain information from policyholders on claims forms, applications and related documents and update company records.

Median Wage:Employment Growth:Minimum Education:HigTypical On-the-Job Training:LesAnnual Average Job Openings:

\$17.84/Hour 25.7% High school diploma Less than 12 months 255

Insurance Sales Agents

Insurance sales agents may work for a single insurance company or an insurance brokerage to sell life, property, casualty, health, automotive or other types of insurance.

Median Wage: Employment Growth: Minimum Education: Typical On-the-Job Training: Annual Average Job Openings: \$20.80/Hour 25.8% High school diploma Less than 12 months 475

Business & Industry

STEM

Public Services

Career Training helps individuals train toward a new occupation. Occupations supported by Career Training dollars are denoted by (*).





PROFESSIONAL, BUSINESS & TECHNICAL SERVICES (Continued)



Lawyers

Lawyers advocate their clients' interests by drawing up legal documents, arguing in civil or criminal litigation, or simply advising their clients on the best legal courses of action.

Median Annual Salary:	\$161,000/Year
Employment Growth:	22.4%
Minimum Education:	Doctoral or professional degree
Annual Average Job Openir	ngs: 580



Market Research Analysts & Marketing Specialists

Research market conditions in local, regional or national areas to determine potential sales of a product or service, or create a marketing campaign. They may gather the same information on competitors, as well.

Median Annual Salary:	\$68,000/Year
Employment Growth:	32.1%
Minimum Education:	Bachelor's degree
Annual Average Job Openings:	310



Network and Computer Systems Administrators (*/\$)

Administrators support the efficiency and security of an organization's local area network (LAN), wide area network (WAN) and Internet systems by maintaining computer connections within the larger network.

\$90,000/Year
17.2%
Bachelor's degree
260



Paralegals & Legal Assistants (*/\$)

Paralegals assist lawyers by researching legal precedent, investigating situations, or prepping legal documents surrounding a legal proceeding.

Median Annual Salary:	\$57,000/Year
Employment Growth:	27.4%
Minimum Education:	Associate's degree
Annual Average Job Openings:	280

Personal Financial Advisors

Personal financial advisors aid clients in adopting healthy money habits by encouraging positive financial objectives and investments using their knowledge in tax and investment strategies, securities, insurance, pension plans and real estate.

Median Annual Salary:	\$81,0
Employment Growth:	
Minimum Education:	Bachelor'
Typical On-the-Job Training:	12 months
Annual Average Job Openings:	

,000/Year 34.8% 's degree s or more 250

FUN FACTS!

ACCOUNTANTS & AUDITORS

Source: FBI https://www.fbi.gov/news/stories/ fbi-forensic-accountants

Business & Industry

STEM

Public Services

m

Career Training helps individuals train toward a new occupation. Occupations supported by Career Training dollars are denoted by (*).



PROFESSIONAL, BUSINESS & TECHNICAL SERVICES (Continued)

Applications Software Developers (*/\$)

Applications software developers design, build, customize, test and maintain general computer applications software or specialized utility programs, such as the "apps" on your phone.

\$105,000/Year 23.2% Bachelor's degree 435

Systems Software Developers (*/\$)

Systems software developers design and test programs like operating systems-level software, compilers and network distribution software that integrate numerous applications into a larger system.

Median Annual Salary: Employment Growth: Minimum Education: Annual Average Job Openings:

\$105,000/Year 19.1% Bachelor's degree 280

HIGH-SKILL, HIGH-GROWTH JOBS IN THE GULF COAST REGION CONSTRUCTION



Civil Engineers (*/\$)

Civil engineers plan, design and oversee construction and maintenance of building structures and facilities, such as roads, railroads, airports, bridges, harbors, channels, dams, irrigation projects, pipelines, power plants and water and sewage systems.

Median Annual Salary: Employment Growth: Minimum Education: Annual Average Job Openings:

\$106,000/Year 26.5% Bachelor's degree 620

Cost Estimators (*/\$)

Prepare cost estimates for product manufacturing, construction projects, or services to aid management in bidding on or determining the price of a product or service. May specialize according to particular service performed or type of product manufactured.

Median Annual Salary: Employment Growth: Minimum Education: Annual Average Job Openings:

\$68,000/Year 25.1% Bachelor's degree 265

Business & Industry

Career Training helps individuals train toward a new occupation. Occupations supported by Career Training dollars are denoted by (*).

Career Advancement Training helps individuals build on existing skills within an occupation. Occupations supported by Career Advancement Training dollars are denoted by (\$).





STEM Public Services

CONSTRUCTION (Continued)



Electricians (*/\$)

Install, maintain and repair electrical wiring, equipment and fixtures, in a variety of settings, to ensure that work is in accordance with relevant codes.

Median Wage:	\$22.45/Hour
Employment Growth:	30.8%
Minimum Education:	High school diploma
Typical On-the-Job Training:	Full Apprenticeship
Annual Average Job Openings:	850



Heating, AC & Refrigeration Mechanics & Installers (*/\$)

Install or repair heating, central air conditioning, or refrigeration systems, including oil burners, hot-air furnaces and heating stoves.

Median Wage:	\$22.47/Hour
Employment Growth:	33.4%
Minimum Education:	Postsecondary vocational training
Typical On-the-Job Trainin	ng: 12 months or more
Annual Average Job Ope	nings: 285

Operating Engineers & Other Construction Equipment Operators (*/\$)

Operate and repair various types of power construction equipment, such as motor graders, bulldozers, scrapers, compressors, pumps, derricks, shovels, tractors or frontend loaders. These machines help to excavate, move and grade earth, erect structures, or pour pavement.

Median Wage:	\$
Employment Growth:	
Minimum Education:	High sch
Typical On-the-Job Training:	Less than
Annual Average Job Openings:	

\$18.59/Hour 22.7% nool diploma n 12 months 410



Plumbers, Pipefitters & Steamfitters (*/\$)

Assemble, install, alter and repair pipelines or pipe systems that carry fluids (water, steam, natural gas, etc.). Includes sprinklerfitters.

Median Wage:	\$23.89/Hour
Employment Growth:	28.2%
Minimum Education:	High school diploma
Typical On-the-Job Training:	Full Apprenticeship
Annual Average Job Openings:	560

Welders, Cutters, Solderers and Brazers (*/\$)

Use hand-welding, flame-cutting, hand soldering, or brazing equipment to weld or join metal components, or to fill holes, indentations or seams of fabricated metal products.

Median Wage:	\$22.22/Hour
Employment Growth:	15.1%
Minimum Education:	High school diploma
Typical On-the-Job Training:	Less than 12 months
Annual Average Job Openings:	825

FUN FACTS!

WELDERS

hits the track. Reaching speeds of 200 mph at every in one piece.

Source: NASCAR http://www.nascar.com/


Business & Industry

Public Services

STEM

m

Career Training helps individuals train toward a new occupation. Occupations supported by Career Training dollars are denoted by (*).



HEALTHCARE



Biomedical Engineers (*/\$)

Biomedical Engineers handle the research, design, production and testing of projects such as artificial organs, prostheses, instrumentation and medical information systems aimed at improving the healthcare field.

Median Annual Salary:	
Employment Growth:	
Minimum Education:	Ba
Annual Average Job Openings:	

\$77,000/Year 35.7% achelor's degree 15

Licensed Practical & Licensed Vocational Nurses (*/\$)

Licensed Practical & Vocational Nurses (LPNs & LVNs) care for ill, injured or convalescent patients and evaluate their conditions throughout the process. As a part of the nursing team, they often do more hands-on care with patients.

Median Wage:	\$23.26/Hour
Employment Growth:	32.7%
Minimum Education:	Postsecondary non-degree
Annual Average Job Openings:	815

Medical & Clinical Laboratory Technologists (*/\$)

Laboratory technologists conduct complex laboratory tests and analyze the results in pursuit of an early diagnosis, treatment and prevention of disease.

\$61,000/Year
31.2%
Bachelor's degree
175

Medical Records & Health Information Technicians

Data between patients, physicians and their staff is kept secure to uphold a high quality of care. These technicians organize, compile, process and maintain patient information for accurate record databases.

Median Wage:	\$18.56/Hour
Employment Growth:	31.8%
Minimum Education:	Postsecondary non-degree
Annual Average Job Openings:	215



Occupational Therapists (*/\$)

Occupational therapists assess, plan, organize and participate in rehabilitative programs that help build or restore vocational, homemaking and daily living skills as well as general independence to persons with disabilities or developmental delays.

Median Annual Salary:	\$89,000/Year
Employment Growth:	34.0%
Minimum Education:	Master's degree
Annual Average Job Openings:	85



Physical Therapists (*/\$)

Physical therapists plan routines and exercises to assist individuals in adapting to loss of mobility or relieving pain due to a physically disabling condition.

Median Annual Salary:	\$89,000/Year
Employment Growth:	33.5%
Minimum Education:	Doctoral or professional degree
Annual Average Job Openi	ngs: 145

Business & Industry

Career Training helps individuals train toward a new occupation. Occupations supported by Career Training dollars are denoted by (*).

Career Advancement Training helps individuals build on existing skills within an occupation. Occupations supported by Career Advancement Training dollars are denoted by **(\$)**.



6

STEM
Public Services

HEALTHCARE (Continued)



Physicians, including Dentists

There are two types of physicians: the doctor of medicine (MD) and the doctor of osteopathic medicine (DO). MDs treat all types of diseases and injuries. DOs, or dentists, diagnose, treat diseases and relieve pain of and around teeth.

Median Annual Salary:\$160,000/YearEmployment Growth:32.3%Minimum Education:Doctoral or professional degreeTypical On-the-Job Training:Internship/ResidencyAnnual Average Job Openings:945



Radiologic Technologists & Technicians (*/\$)

Radiologic technicians maintain equipment and perform x-rays or fluoroscopic imaging to diagnose patients. Technologists often have a wider range of diagnostic imaging specialties than technicians.

\$27.68/Hour
27.0%
Associate's degree
180

Registered Nurses (*/\$)

Registered nurses (RNs) administer nursing care to ill, injured, convalescent or disabled patients in a more administrative role than LVNs. RNs often develop and implement the patient's plan of care.

Median Annual Salary:\$76Employment Growth:Minimum Education:BacheloAnnual Average Job Openings:

\$76,000/Year 33.6% Bachelor's degree 2,655



Respiratory Therapists (*/\$)

Respiratory therapists generally work in hospitals and nursing homes with patients who are experiencing cardiology or pulmonary dysfunctions or other breathing difficulties.

Median Annual Salary:	\$59,000/Year
Employment Growth:	31.8%
Minimum Education:	Associate's degree
Annual Average Job Openings:	130

Speech-Language Pathologists (*/\$)

Speech-language pathologists, or speech therapists, assess and treat patients with difficulties in oral communication. Speech therapists also research speech-language problems to adapt creatively to each patient's needs.

Median Annual Salary:\$79,000/YearEmployment Growth:34.2%Minimum Education:Master's degreeAnnual Average Job Openings:160

FUN FACTS!

SPEECH THERAPISTS

What do Nicole Kidman, Samuel L. Jackson, Bruce Willis, Barbara Walters and Emily Blunt have in common? They all overcame speech impediments with the help of speech therapists


Source(s): <u>www.stutteringhelp.org/</u> and <u>www.speechbuddy.com</u>

Ê

Business & Industry

Career Training helps individuals train toward a new occupation. Occupations supported by Career Training dollars are denoted by (*).

Career Advancement Training helps individuals build on existing skills within an occupation. Occupations supported by Career Advancement Training dollars are denoted by **(\$)**.



Public Services

STEM

OIL & GAS AND RELATED MANUFACTURING

Chemical Plant and System Operators (*/\$)

Chemical plant and system operators inspect and monitor the system of machines in the plant and control their operations.

Median Wage:	\$31.97/Hour
Employment Growth:	18.7%
Minimum Education:	High school diploma
Typical On-the-Job Training:	12 months or more
Annual Average Job Openings:	185

Health & Safety Engineers, Excluding Mining Safety Eng. & Inspectors (*/\$)

Health and safety engineers design efficient procedures and systematic approaches that abide by industrial regulations and promote worksite safety.

Median Annual Salary:	\$105,000/Year
Employment Growth:	18.7%
Minimum Education:	Bachelor's degree
Annual Average Job Openings:	70

Engineers, Chemical, Industrial, Materials, Marine and Petroleum (*/\$)

All engineers research, design, create and test project equipment to prevent and control possible causes of hazards from their projects.

Median Annual Salary:	\$116,000/Year
Employment Growth:	11.0%
Minimum Education:	Bachelor's degree
Annual Average Job Openings:	850

Geoscientists, Excluding Hydrologists & Geographers (*/\$)

Geoscientists is the broad terminology for a group of Earth science specialists who study physical aspects of the Earth. Geoscientists often explore for oil, gas, minerals or underground water; or in waste disposal, land reclamation or other environmental problems.

Median Annual Salary:	\$132,000/Year
Employment Growth:	9.6%
Minimum Education:	Bachelor's degree
Annual Average Job Openings:	250



Industrial Machinery Mechanics (*/\$)

Industrial machinery mechanics install, maintain and repair equipment in factories, refineries and pipeline distribution systems.

Median Wage:	\$26.57/Hour
Employment Growth:	27.5%
Minimum Education:	High school diploma
Typical On-the-Job Training:	12 months or more
Annual Average Job Openings:	600



Machinists (*/\$)

Machinists set up and operate a variety of machine tools to produce precision parts and instruments to make or repair machine tools or maintain industrial machines, applying knowledge of mechanics, mathematics, metal properties, layout and machining procedures.

Median Wage: Employment Growth: Minimum Education: Typical On-the-Job Training: Annual Average Job Openings:

\$21.49/Hour 0.7% High school diploma 12 months or more 405

Business & Industry

STEM

Public Services

Career Training helps individuals train toward a new occupation. Occupations supported by Career Training dollars are denoted by (*).

Career Advancement Training helps individuals build on existing skills within an occupation. Occupations supported by Career Advancement Training dollars are denoted by (\$).



8

OIL & GAS AND RELATED MANUFACTURING (Continued)

Petroleum Pump System Ops., Refinery Ops. & Gaugers (*/\$)

Petroleum pump system operators, refinery operators and gaugers are tasked with operating the pumps and adding chemical solutions in synchronized groups that regulate the quality and flow of crude oil into a distributable form.

Median Wage:	\$32.93/Hour
Employment Growth:	12.5%
Minimum Education:	High school diploma
Typical On-the-Job Training:	12 months or more
Annual Average Job Openings:	220

Mining & Geological Engineers, **Including Mining Safety Eng.**

Mining and geological engineers conduct sub-surface surveys to identify the characteristics of potential land or mining development sites, inspect areas for unsafe geological conditions, equipment and working conditions, as well as coordinate mine safety programs.

Annual Salary:	\$152,000/Year
Employment Growth:	-10.0%
Minimum Education:	Bachelor's degree
Annual Average Job Openings:	20



Geological & Petroleum Technicians

Geological and petroleum technicians install field equipment that pinpoint potential sources of natural gas and petroleum. These technicians do both data collection field work and laboratory analysis of the geological data.

Median Wage:	\$35.37/Hour
Employment Growth:	-3.0%
Minimum Education:	Associate's degree
Typical On-the-Job Training:	Less than 12 months
Annual Average Job Openings:	125



Service Unit Operators, Oil, Gas & Mining

Service unit operators control equipment to increase oil flow from producing wells or to remove stuck pipe, casing, tools or other obstructions from drilling wells.

Median Wage: Employment Growth: Minimum Education: Typical On-the-Job Training: Annual Average Job Openings:

\$23.50/Hour -16.8% No Formal Credentials Less than 12 months 270

FUN FACTS!

OPERATORS & MECHANICS

and since Texas is the leading state in crude oil reserves and production, this state is always looking

Source: US Energy Information Administration https://www.eia.gov/state/analysis.php?sid=TX

m

Business & Industry

STEM

Public Services

Career Training helps individuals train toward a new occupation. Occupations supported by Career Training dollars are denoted by (*).



EDUCATION

Career & Technical Ed. Teachers. Secondary School (*/\$)

Career and Technical Education (CTE) Teachers guide students in pursuing real-world training with hands-on skills that put them directly on a path for their chosen career.

Median Annual Salary:	\$61,000/Year
Employment Growth:	20.6%
Minimum Education:	Bachelor's degree
Typical On-the-Job Training:	Internship/Residency
Annual Average Job Openings:	65

Educational, Guidance, School & Vocational Counselors (*/\$)

Counselors help students by encouraging academics and providing career and personal/social development guidance to help maximize academic achievements.

Median Annual Salary:	\$60,000/Year
Employment Growth:	26.9%
Minimum Education:	Master's degree
Annual Average Job Openings:	225

Kinder., Elem., Middle, Secondary Teachers, Excluding Special Ed. (*/\$)

All other careers rely upon teachers to provide students with a solid base for their educational development and a launch point for their social development. So, especially in this region, teaching is a growing field at all levels of learning.

Median Annual Salary: Employment Growth: Minimum Education: Typical On-the-Job Training: Annual Average Job Openings:

\$58.000/Year 27.0% Bachelor's degree Internship/Residency 3.850



Preschool Teachers, Excluding Special Ed.

Preschool teachers focus on aiding social, physical and intellectual development in preschool-aged students (often below the age of 5) who grow at different speeds and in different ways.

Median Annual Salary:	\$23,000/Year
Employment Growth:	23.6%
Minimum Education:	Associate's degree
Annual Average Job Openings:	450

Special Ed. Teachers, Preschool through High School (*/\$)

Special education teachers adapt general education curriculum for educationally and physically handicapped students as well as inform parents and guardians about skills and resources they can use to help their child.

Median Annual Salary: Employment Growth: Minimum Education: Typical On-the-Job Training: Annual Average Job Openings:

\$60,000/Year 27.0% Bachelor's degree Internship/Residency 250

FUN FACTS!

CAREER & TECH. ED. TEACHERS

CTE teachers are needed both in the Gulf Coast sub-baccalaureate credentials in CTE fields rose

Source: Association for Career and Technical Education https://www.acteonline.org/

Business & Industry

STEM

Public Services

Career Training helps individuals train toward a new occupation. Occupations supported by Career Training dollars are denoted by (*).

Career Advancement Training helps individuals build on existing skills within an occupation. Occupations supported by Career Advancement Training dollars are denoted by (\$).



10

TRANSPORTATION

Bus & Truck Mechanics & Diesel Engine Specialists (*/\$)

Diagnose, adjust, repair or overhaul buses and trucks, or maintain and repair any type of diesel engines, primarily automobile or marine engines.

Median Wage:	\$22.61/Hour
Employment Growth:	28.6%
Minimum Education:	High school diploma
Typical On-the-Job Training:	12 months or more
Annual Average Job Openings:	310

Flight Attendants

Flight attendants represent the airline by providing personal services of food, drinks and answering questions to ensure the passengers' comfort and safety throughout the flight.

Median Wage:	\$24.73/Hour
Employment Growth:	27.5%
Minimum Education:	High school diploma
Typical On-the-Job Training:	Less than 12 months
Annual Average Job Openings:	290

Heavy & Tractor-Trailer Truck Drivers

Drive and (un)load a tractor-trailer combination or a truck with a capacity of at least 26,000 pounds Gross Vehicle Weight (GVW), transport goods, often over long distances, across state lines, or even out of the country.

Median Annual Salary:	\$39,000/Year
Employment Growth:	23.0%
Minimum Education:	Postsecondary non-degree
Typical On-the-Job Training:	Less than 1 month
Annual Average Job Openings:	1,695

Mobile Heavy Equipment Mechanics, Except Engines (*/\$)

Mobile heavy equipment mechanics diagnose and repair mobile tools and vehicles used in construction, logging and surface mining.

Median Wage:	\$23.81/Hour
Employment Growth:	22.2%
Minimum Education:	High school diploma
Typical On-the-Job Training:	12 months or more
Annual Average Job Openings:	215

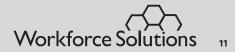
FUN FACTS!

HEAVY & TRACTOR-TRAILER DRIVERS

Did you know that Sean Connery, the first Bond

Business & Industry

STEM m Public Services Career Training helps individuals train toward a new occupation. Occupations supported by Career Training dollars are denoted by (*).



THE HARD FACTS INFORMATION ABOUT OTHER POPULAR CAREER CHOICES

Below are the jobs that Gulf Coast residents most often state as their career goals. Compare the wages and available openings each year for these jobs with those of the other jobs in this magazine. You might find that you can pursue your skills, interests, values and passion through another pathway that might make more money and have more job openings.

PROFESSION	MEDIAN WAGE	EMPLOYMENT GROWTH	MINIMUM EDUCATION	ANNUAL AVERAGE JOB OPENINGS
Actors	\$20.92	18.50%	Some college, no degree	15
Dancers	\$8.65	18.2%	High school diploma or equivalent	10
Musicians and Singers	\$19.41	21.70%	No formal educational credential	35
Estheticians	\$11.13	26.80%	Postsecondary non-degree award	45
Photographers	\$16.48	12.1%	High school diploma or equivalent	60
Graphic Designers	\$20.79	20.10%	Bachelor's Degree	165
Architects, Except Landscape & Naval	\$36.91	24.70%	Bachelor's Degree	130
Cosmetologists ¹	\$9.77	24.70%	Postsecondary non-degree award	550
Chefs and Head Cooks	\$20.02	36.80%	High school diploma or equivalent	140
Athletes and Sports Competitors	NA	25.0%	High school diploma or equivalent	10
Travel Agents	\$17.73	17.10%	High school diploma or equivalent	40
Pediatricians	\$72.83	24.10%	Doctoral or professional degree	40
Home Health Aides	\$9.02	49.10%	No formal educational credential	745
Social Workers	\$39.83	22.90%	Bachelor's degree	30
Psychologists ²	\$30.04	23.30%	Doctoral or professional degree	80
Veterinarians	\$45.34	21.70%	Doctoral or professional degree	35
Zoologists and Wildlife Biologists	\$38.06	12.50%	Bachelor's Degree	0
Nanny	\$9.26	20.70%	High school diploma or equivalent	1,130
Interior Designer	\$25.81	24.80%	Bachelor's Degree	75

1 Certificates awarded in the region per year: 1,453. Annual Average Job Openings includes the total number of jobs available due to replacement or growth per year. Median hourly wage is based on 2015 industry standards.

2 Degrees awarded in the region per year: 1,585.



www.wrksolutions.com 1.888.469.JOBS (5627)

Workforce Solutions is an equal opportunity employer/program. Auxiliary aids and services are available upon request to individuals with disabilities. RelayTexas: 1.800.735.2989 (TDD) 1.800.735.2988 (voice) or 711